Invention of the Plane Geometrical Formulae - Part II

Mr. Satish M. Kaple

Asst. Teacher Mahatma Phule High School, Kherda, Jalgaon (Jamod) - 443402 Dist- Buldana, Maharashtra (India)

Abstract: In this paper, I have invented the formulae for finding the area of an Isosceles triangle. My finding is based on Pythagoras theorem.

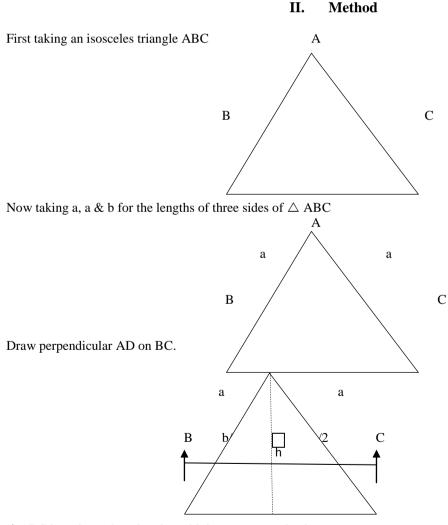
I. Introduction

A mathematician called Heron invented the formula for finding the area of a triangle, when all the three sides are known. Similarly, when the base and the height are given, then we can find out the area of a triangle. When one angle of a triangle is a right angle, then we can also find out the area of a right angled triangle. Hence forth, We can find out the area of an equilateral triangle by using the formula of an equilateral triangle. These some formulae for finding the areas of a triangles are not exist only but including in educational curriculum also.

But, In educational curriculum. I don't appeared the formula for finding the area of an isosceles triangle with doing teaching – learning process . Hence, I have invented the new formula for finding the area of an isosceles triangle by using Pythagoras theorem.

I used pythagoras theorem with geometrical figures and algebric equations for the invention of the new formula of the area of an isosceles triangle. I Proved it by using geometrical formulae & figures, 20 examples and 20 verifications (proofs).

Here myself is giving you the summary of the research of the plane geometrical formulae- Part II



 $\bigtriangleup ABC$ is an isosceles triangle and it is an acute angle also. In $\bigtriangleup ABC,$

Let us represent the lengths of the sides of a triangle with the letters a,a,b. Side AB and side AC are congruent side. Third side BC is the base. AD is perpendicular to BC.

Hence, BC is the base and AD is the height.

Here, taking AB=AC = a

Base, BC = b Height, AD = h

In \triangle ABC, two congruent right angled triangle are also formed by the length of perpendicular AD drawn on the side BC from the vertex A. By the length of perpendicular AD drawn on the side BC, Side BC is divided into two equal parts of segment. Therefore, these two equal segments are seg DB and seg DC. Similarly, two a right angled triangles are also formed, namely, \triangle ADB and \triangle ADC which are congruent.

Thus,

 $DB = DC = 1/2 \times BC$

 $DB = DC = 1/2 \times b = b/2$

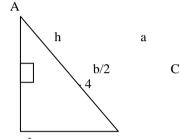
 \triangle ADB and \triangle ADC are two congruent right angled triangle.

Taking first right angled $\triangle ADC$,

In \triangle ADC, Seg AD and Seg DC are both sides forming the right angle. Seg AC is the hypotenuse.

Here, AC = aHeight, AD = h

DC = b/2 and $m \angle ADC = 90^{\circ}$



According to Pythagoras Theorem,

(hypotenuse) 2 = (one side forming the right angle) 2 + (second side forming the right angle) 2 In short,

$$\therefore \text{ Area of } \triangle ABC = b \times 1 \qquad 4a^2 - b^2$$

$$= b \times 1 \times 4a^2 - b^2$$

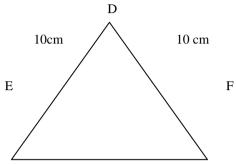
$$= b \qquad 4a^2 - b^2$$

$$= b \qquad 4a^2 - b^2$$

$$\therefore \text{ Area of an isosceles } \triangle ABC = b \qquad 4a^2 - b^2$$

For example- Now consider the following examples:-Ex. (1) If the sides of an isosceles triangle are 10 cm, 10 cm and 16 cm. Find it's area

 \triangle DEF is an isosceles triangle. In \triangle DEF given alongside, 1 (DE) = 10 cm. 11 (DF) = 10 cm. 1 (EF) = 16 cm



Let,

a = 10 cmBase, b = 16 cm.

Base, b = 10 cm. By using The New Formula of an isosceles triangle, \therefore Area of an isosceles $\triangle DEF = A(\triangle DEF)$

= b
$$4a^2 - b^2$$

= 16 × $4(10)^2 - (16)^2$
= 4 × $4 \times 100 - 256$
= 4 × 44
The square root of 144 is 12
= 4 × 12 = 48 sq.cm.
... Area of an isosceles $\triangle DEF = 48$ sq.cm.

Verification :-

æ Here. 1 (DE) = a = 10 cm.1 (EF) = b = 16 cm.1 (DF) = c = 10 cm.By using the formula of Heron's Perimeter of $\triangle DEF = a + b + c$ = 10 + 16 + 10 = 36 cm Semiperimeter of $\triangle DEF$, S = a + b + c2 S = 36 2 S = 18 cm....Area of an isosceles \triangle DEF = s(s-a)(s-b)(s-c) $-10 \times (18 - 16) \times (18 - 10)$ $18 \times (18)$ = = $18 \times 8 \times 2 \times 8$ $(18 \times 2) \times (8 \times 8)$ = 36×64 = 36 64 The square root of 36 is 6 and the square root of 64 is 8 $= 6 \times 8 = 48$ sq.cm

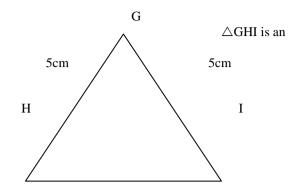
$$\therefore$$
 Area of \triangle DEF = 48 sq.cm

Ex. (2) In \triangle GHI, 1 (GH) = 5 cm, 1 (HI) = 6 cm and 1 (GI) = 5 cm.

Find the area of \triangle GHI.

Ŧ

isosceles triangle. In \triangle GHI given alongside, 1 (GH) = 5 cm. 1 (HI) = 6 cm. 1 (GI) = 5 cm



Let, a = 5 cmBase, b = 6 cm.

By using The New Formula of area of an isosceles triangle, \therefore Area of an isosceles \triangle GHI = $4a^2 - b^2$ b 4 \setminus $4 \times (5)^2$ $(6)^2$ = 6 X _4_ The simplest form of 6 is 3 4 _2 $3 \times$ $(4 \times 25) - 36$ 2 3 100 - 362 3 = 2 The square root of 64 is 8 $= 3 \times 8 = 3 \times 8 = 24$ -2____2 = 12 sq.cm. \therefore Area of an isosceles \triangle GHI = 12 sq.cm. Verification :-Here, 1(GH) = a = 5 cm.1 (HI) = b = 6 cm.1 (GI) = c = 5 cm.By using the formula of Heron's Perimeter of $\triangle GHI = a + b + c$ = 5 + 6 + 5= 16 cmSemiperimeter of \triangle GHI, S = a + b + c2 S = 162 S = 8 cm....Area of an isosceles \triangle GHI = s(s-a)(s-b)(s-c) $\times (8-5) \times (8-6) \times (8-5)$ = = $8 \times 3 \times 2 \times 3$ $(8 \times 2) \times (3 \times 3)$ = <u>16 × 9</u> = = The square root of 144 is 12 = 12 sq.cm ... Area of an isosceles \triangle GHI = 12 sq.cm.

Explanation:-III.

We observe the above solved examples and their verifications, it is seen that the values of solved examples by using the new formula of an isosceles triangle and the values of their verifications are equal.

Hence, The new formula of the area of an isosceles triangle is proved.

Conclusions:-

Area of an isosceles triangle =

 $\frac{b}{4}$ × $4a^2 - b^2$ From the above new formula, we can find out the area of an isosceles triangle. This new formula is useful in educational curriculum, building and bridge construction and department of land records. This new formula is also useful to find the area of an isosceles triangular plots of lands, fields, farms, forests, etc. by drawing their maps.

References:-

[1] Geometry concepts and Pythagoras theorem.